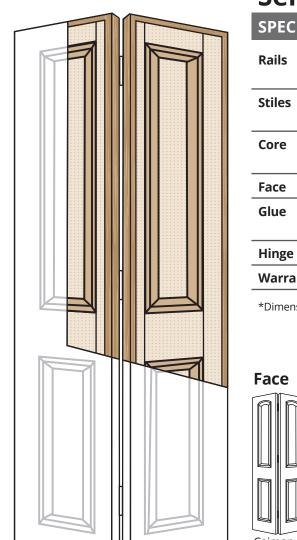


Semi-full core folding door

Series 2100

S2 134PI 2



301103 2 100		1371	
SPECIFICATIONS	DESCRIPTION		
Rails	1 ¹ / ₄ (32 mm) low-density wood		
Stiles	1 ¹ / ₄ (32 mm) low-density wood		
Core	Blocks of particle board density 28-32 lbs (per cubic foot)		
Face	As selected		
Glue	type II, water-resistant, ASTM E2074 standard formaldehyde free		
Hinge	Heavy-duty installed		
Warranty	1 year against warping		
	·		

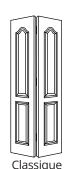
^{*}Dimensions are nominal before trimming







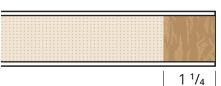




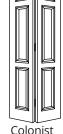








 $1^{3}/_{4} \pm ^{1}/_{16}$





Conmore

 $All\ doors\ manufactured\ by\ ID\ Doors\ comply\ with\ the\ standards\ of\ the\ Canadian\ Standards\ Association.\ CAN/CSA-0132.2.0.90.$